

OAK



WHITE PRIMED







WALNUT



LIGHT GREY ASH

DUBH COLLECTION





THE DEANTA STORY

Deanta Doors is a 100% Irish owned company that designs and manufactures its own range of real wood veneered interior doors, frames, skirting and architrave. Our innovative designs have to set the standard for modern and contemporary internal doors. We are driven by three simple ideals, delivering a quality product, excellence in customer service and a determination to continue innovating and leading the field in interior doors.

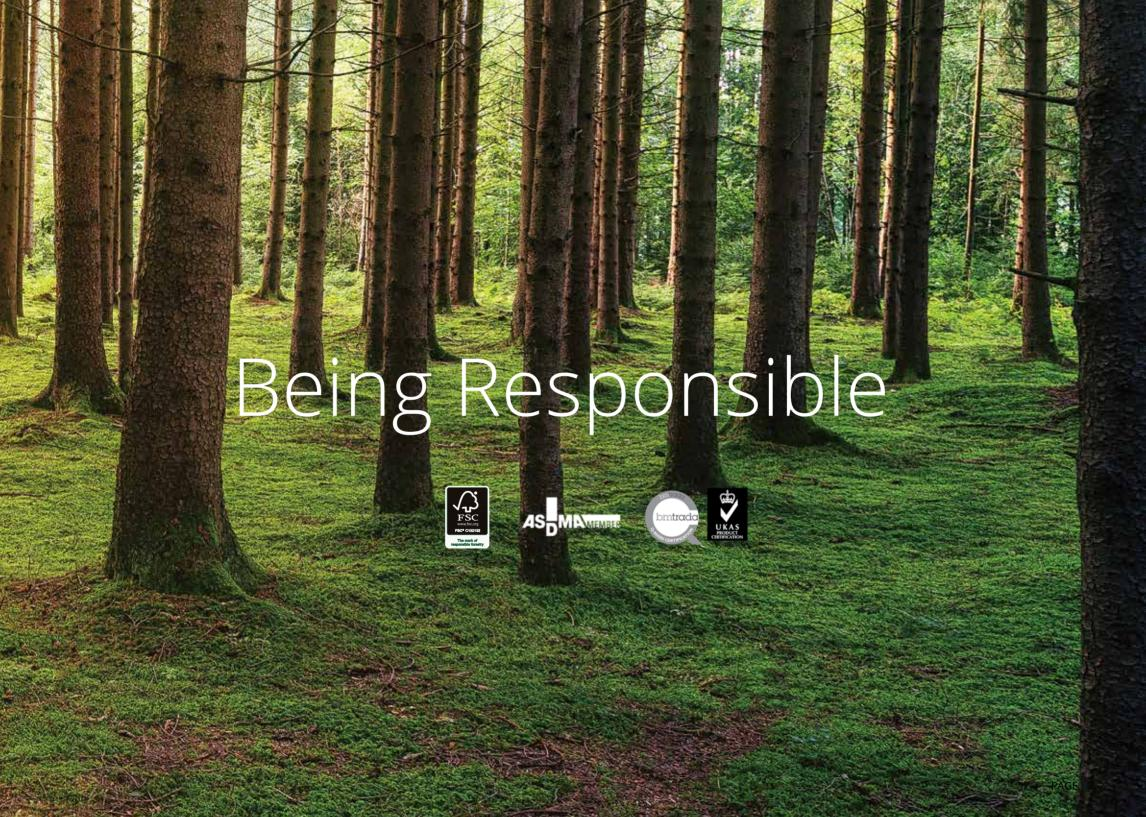
We manufacture and supply to the trade, a wide range of beautifully crafted stylish interior doors including oak, walnut and white primed doors along with a selection of FD30 fire doors. Our fire doors are certified and manufactured to safety standard BS 476: Part 22: 1987 by Certifire: Warringtonfire Certification. All Deanta doors are manufactured to the highest standard with only the finest of materials ensuring you get the best from your contemporary Deanta door.

We truly care about the experience our customers have with us. We welcome feedback and continually strive to deliver unsurpassed customer care. Deanta has over twenty-five years of experience in the building and design industry which we believe is fundamental in creating strong, working relationships with our clients, who are suppliers to the construction industry, designers, architects, builders and the general public.

OUR COMMITMENT TO QUALITY

As with the "voice of the customer", customer satisfaction is Deanta's highest priority. We achieve this goal by listening to our customers and by focusing on innovation while continuously improving the cost effectiveness and performance of all our products and processes. Unlike most other Irish door companies, we have our own manufacturing facility. This allows us not only to control our supply chain but quickly respond to customer feedback. With full ownership of the quality control process we seek to ensure every door that leaves our factory is of the very highest quality. Owning the process from production to distribution enables us to be extremely competitive on price, as well as surpassing expectations on service while permitting the flexibility to have doors manufactured to meet your specification.









WR1 WALL PANELLING

Revamp your room with our simple, elegant and affordable "Edwardian" wall panelling. Not only is "Edwardian" wall panelling inexpensive and can save you considerable time, it is also easy to install, complementing the Deanta range of quality doors, skirting, architrave and door hardware.

Single pack of wall panelling comes with:

- $1\times$ (2400mm x 34mm x 31mm) length of large (top) beading $4\times$ (2400mm x 80mm x 15mm) lengths of board panelling $4\times$ (2400mm x 25mm x 31mm) lengths of (inside) beading

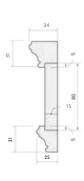
For further information visit our website at www.deantadoors.ie or please contact your local stockist.



Wall panel a typcal 15 x 8ft hallway from as little as €325



€65 PER PACK









WR2 WALL PANELLING

The WR2 wall panel is the must have for this year. Inspired by the WR2 door this panel is both stylish and elegant in its form and will make a huge statement in any room. The WR2 wall panel is inexpensive and easy to install and compliments the full range of Deanta products.

Single pack of wall panelling comes with:

- $1\times$ (2400mm \times 39.5mm \times 51mm) length of large (top) beading $4\times$ (2400mm \times 110mm \times 15mm) lengths of board panelling $4\times$ (2400mm \times 25mm \times 51mm) lengths of (inside) beading

For further information visit our website at www.deantadoors.ie or please contact your local stockist.



Wall panel a typcal 15 x 8ft hallway from as little as €375



€75 PER PACK



déanta

The range of Deanta Door Accessory Sets has been exclusively chosen to complement our doors. The Aran, Lagan, Barrow, Inishmore and Skellig range can come in both standard and bathroom sets, which include:

1 x Pair of Handles, 3 x Hinges, 1 x Pair of Escutcheons & 1 x Lock with 2 x Keys.


All sets are available in both Chrome Plated, Satin Nickel, Antique Brass Finishes, as well as multiple other finishes available for example Black Graphite, Stainless Steel and our new range of Antique Brass.
















Key Set / WC Set Screw on Rose





Satin Nickel



Black Graphite



Key Set / WC Set Screw on Rose



Satin Nickel



Key Set / WC Set Screw on Rose



Antique Brass

SKELLIG

Key Set / WC Set Screw on Rose



Satin Nickel



Black Graphite



Key Set / WC Set Screw on Rose



Antique Brass



Key Set / WC Set Screw on Rose



Antique Brass

Key Set / WC Set Screw on Rose



Satin Nickel



Black Graphite



For further information visit our website at:

www.deantadoors.ie /hardware



PORTROE DOOR KNOBS SETS



POLISHED CHROME / ANTIQUE BRASS

Product Codes

LHH242 PC LHH242AB

Standards



Key Features BS EN 1634.1 70mm Rose dia. Grub Screw Spindle Sprung Fixing Ceramic Finish

Finishes Available







Sets Available In Polished Chrome or Antique Brass



KEY SET

Door Knobs x 2 Pair of escutcheons / WC x 2 Lock with 2 keys x1 Hinges / Square x 3



LATCH SET

Door Knobs x 2 Deadbolt x 1 Hinges / Square x 3 LHH328PC - Pair of escutcheons / WC



BATHROOM SET

Door Knobs x 2 Pair of escutcheons / WC x 1 Lock / WC x 1 Hinges / Square x 3

FIRE RATED HARDWARE







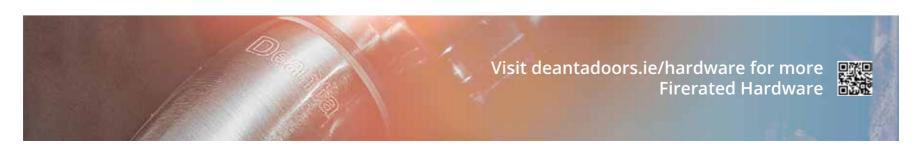


















SOLID

2032 x 864 x 44mm 2032 x 813 x 44mm 1981 x 838 x 44mm 1981 x 762 x 44mm 1981 x 711 x 44mm 1981 x 660 x 44mm 1981 x 610 x 44mm

NM6G



CLEAR

| 2032 | x 864 x 44mm |
|------|--------------|
| 2032 | x 813 x 44mm |
| 1981 | x 838 x 44mm |
| 1981 | x 762 x 44mm |
| 1981 | x 711 x 44mm |
| 1981 | x 660 x 44mm |
| 1981 | x 610 x 44mm |

NM6GF



FROSTED

2032 x 864 x 44mm 2032 x 813 x 44mm 1981 x 838 x 44mm 1981 x 762 x 44mm 1981 x 711 x 44mm 1981 x 660 x 44mm 1981 x 610 x 44mm





HP12CT



SOLID

2032 x 864 x 44mm 2032 x 813 x 44mm 1981 x 838 x 44mm 1981 x 762 x 44mm 1981 x 711 x 44mm 1981 x 660 x 44mm 1981 x 610 x 44mm

HP16G



UNGLAZED

2032 x 864 x 44mm 2032 x 813 x 44mm 1981 x 838 x 44mm 1981 x 762 x 44mm 1981 x 711 x 44mm 1981 x 660 x 44mm 1981 x 610 x 44mm

GLASS OPTIONS



ACCESSORIES



PORTROE KEY SET Polished Chrome



INISHMORE Satin Nickle





HP22



SOLID

2032 x 864 x 44mm 2032 x 813 x 44mm 1981 x 838 x 44mm 1981 x 762 x 44mm 1981 x 711 x 44mm 1981 x 660 x 44mm 1981 x 610 x 44mm 1981 x 534 x 44mm

HP38G - UNGLAZED



CLEAR

2032 x 864 x 44mm 2032 x 813 x 44mm 1981 x 762 x 44mm 1981 x 711 x 44mm 1981 x 838 x 44mm

GLASS OPTIONS













HP1



2032 x 864 x 44mm 2032 x 813 x 44mm 1981 x 762 x 44mm 1981 x 711 x 44mm 1981 x 838 x 44mm HP1G



2032 x 864 x 44mm 2032 x 813 x 44mm 1981 x 762 x 44mm 1981 x 711 x 44mm 1981 x 660 x 44mm 1981 x 610 x 44mm 1981 x 838 x 44mm HP1GF



2032 x 864 x 44mm 2032 x 813 x 44mm 1981 x 762 x 44mm 1981 x 711 x 44mm 1981 x 660 x 44mm 1981 x 610 x 44mm 1981 x 838 x 44mm





HP35



SOLID

2032 x 864 x 44mm 2032 x 813 x 44mm 1981 x 762 x 44mm 1981 x 711 x 44mm 1981 x 838 x 44mm

HP35GC



CLEAR

2032 x 864 x 44mm 2032 x 813 x 44mm 1981 x 762 x 44mm 1981 x 711 x 44mm 1981 x 660 x 44mm 1981 x 610 x 44mm 1981 x 838 x 44mm

HP35GF



FROSTED

2032 x 864 x 44mm 2032 x 813 x 44mm 1981 x 762 x 44mm 1981 x 711 x 44mm 1981 x 660 x 44mm 1981 x 610 x 44mm 1981 x 838 x 44mm







SOLID

2032 x 864 x 44mm 2032 x 813 x 44mm 1981 x 762 x 44mm 1981 x 711 x 44mm 1981 x 660 x 44mm 1981 x 610 x 44mm 1981 x 838 x 44mm

NM1GC



CLEAR

2032 x 864 x 44mm 2032 x 813 x 44mm 1981 x 762 x 44mm 1981 x 711 x 44mm 1981 x 838 x 44mm

NM1GX



UNGLAZED

2032 x 864 x 44mm 2032 x 813 x 44mm 1981 x 762 x 44mm 1981 x 711 x 44mm 1981 x 838 x 44mm







SOLID

2032 x 864 x 44mm 2032 x 813 x 44mm 1981 x 762 x 44mm 1981 x 711 x 44mm 1981 x 660 x 44mm 1981 x 610 x 44mm 1981 x 838 x 44mm NM3GC



CLEAR

2032 x 864 x 44mm 2032 x 813 x 44mm 1981 x 762 x 44mm 1981 x 838 x 44mm **GLASS OPTIONS**















SOLID

2032 x 864 x 44mm 2032 x 813 x 44mm 1981 x 762 x 44mm 1981 x 711 x 44mm 1981 x 660 x 44mm 1981 x 610 x 44mm 1981 x 838 x 44mm

NM4GC



UNGLAZED

2032 x 864 x 44mm 2032 x 813 x 44mm 1981 x 762 x 44mm 1981 x 711 x 44mm 1981 x 660 x 44mm 1981 x 610 x 44mm 1981 x 838 x 44mm

GLASS OPTIONS











NM4G Oak Luma







SOLID

2032 x 864 x 44mm 2032 x 813 x 44mm 1981 x 762 x 44mm 1981 x 711 x 44mm 1981 x 660 x 44mm 1981 x 610 x 44mm 1981 x 838 x 44mm

NM2G



UNGLAZED

2032 x 864 x 44mm 2032 x 813 x 44mm 1981 x 762 x 44mm 1981 x 711 x 44mm 1981 x 660 x 44mm 1981 x 610 x 44mm 1981 x 838 x 44mm

GLASS OPTIONS











NM5GB



BEVELLED

2032 x 864 x 44mm 2032 x 813 x 44mm 1981 x 838 x 44mm 1981 x 762 x 44mm 1981 x 711 x 44mm 1981 x 660 x 44mm 1981 x 610 x 44mm

NM9G



BEVELLED

2032 x 864 x 44mm 2032 x 813 x 44mm 1981 x 762 x 44mm 1981 x 711 x 44mm 1981 x 660 x 44mm 1981 x 610 x 44mm 1981 x 838 x 44mm


ACCESSORIES



PORTROE KEY SET Polished Chrome



INISHMORE Satin Nickle



- » Crown cut veneer
- » Solid core
- » Prefinished
- » Covered by the Deanta 10 year warranty







SOLID

2032 x 864 x 44mm 2032 x 813 x 44mm 1981 x 838 x 44mm 1981 x 762 x 44mm 1981 x 711 x 44mm 1981 x 660 x 44mm 1981 x 610 x 44mm



- » Crown cut veneer
- » Solid core
- » Prefinished
- 30 minute Fire Rated door option availableCovered by the Deanta 10 year warranty







SOLID

2032 x 864 x 44mm 2032 x 813 x 44mm 1981 x 762 x 44mm 1981 x 711 x 44mm 1981 x 660 x 44mm 1981 x 610 x 44mm 2032 x 923 x 44mm





NM6GC

NM6GF



SOLID

| 2032 x 8 | 64 x 44mm |
|----------|-----------|
| | 13 x 44mm |
| 1981 x 8 | 38 x 44mm |
| 1981 x 7 | 62 x 44mm |
| 1981 x 7 | 11 x 44mm |
| 1981 x 6 | 60 x 44mm |
| 1981 x 6 | 10 x 44mm |



CLEAR

| 2032 | x 864 x 44mm |
|------|--------------|
| 2032 | x 813 x 44mm |
| 1981 | x 762 x 44mm |
| 1981 | x 711 x 44mm |
| 1981 | x 660 x 44mm |
| 1981 | x 610 x 44mm |
| 1981 | x 838 x 44mm |



FROSTED

| 2032 | x 864 x 44mm |
|------|--------------|
| 2032 | x 813 x 44mm |
| 1981 | x 762 x 44mm |
| 1981 | x 711 x 44mm |
| 1981 | x 660 x 44mm |
| 1981 | x 610 x 44mm |
| 1981 | x 838 x 44mm |





NM5GM



SOLID

2032 x 864 x 44mm 2032 x 813 x 44mm 1981 x 762 x 44mm



NM5GM Back of door

ACCESSORIES



BARN DOOR SLIDERS Matt Black



RADIUSSED FLUSH PULL Matt Black







SOLID

2032 x 864 x 44mm 2032 x 813 x 44mm 1981 x 762 x 44mm 1981 x 711 x 44mm 1981 x 660 x 44mm 1981 x 610 x 44mm 1981 x 838 x 44mm HP16G



SOLID

2032 x 864 x 44mm 2032 x 813 x 44mm 1981 x 762 x 44mm 1981 x 711 x 44mm 1981 x 660 x 44mm 1981 x 610 x 44mm









SOLID

2032 x 864 x 44mm 2032 x 813 x 44mm 1981 x 762 x 44mm 1981 x 711 x 44mm

HP38G



UNGLAZED

2032 x 864 x 44mm 2032 x 813 x 44mm 1981 x 762 x 44mm 1981 x 711 x 44mm 1981 x 838 x 44mm













HP1GC

HP1GF



SOLID

2032 x 864 x 44mm 2032 x 813 x 44mm 1981 x 762 x 44mm 1981 x 711 x 44mm 1981 x 660 x 44mm 1981 x 610 x 44mm 1981 x 838 x 44mm



CLEAR

2032 x 864 x 44mm 2032 x 813 x 44mm 1981 x 762 x 44mm 1981 x 711 x 44mm 1981 x 660 x 44mm 1981 x 610 x 44mm 1981 x 838 x 44mm



FROSTED

2032 x 864 x 44mm 2032 x 813 x 44mm 1981 x 762 x 44mm 1981 x 711 x 44mm 1981 x 660 x 44mm 1981 x 610 x 44mm 1981 x 838 x 44mm





HP35GC

HP35GF



SOLID

2032 x 864 x 44mm 2032 x 813 x 44mm 1981 x 762 x 44mm 1981 x 711 x 44mm



CLEAR

2032 x 864 x 44mm 2032 x 813 x 44mm 1981 x 838 x 44mm 1981 x 762 x 44mm 1981 x 711 x 44mm 1981 x 610 x 44mm



FROSTED

















SOLID

2032 x 864 x 44mm 2032 x 813 x 44mm 1981 x 762 x 44mm 1981 x 711 x 44mm 1981 x 660 x 44mm 1981 x 610 x 44mm 1981 x 838 x 44mm

CLEAR

2032 x 864 x 44mm 2032 x 813 x 44mm 1981 x 762 x 44mm 1981 x 711 x 44mm

UNGLAZED

2032 x 864 x 44mm 2032 x 813 x 44mm 1981 x 762 x 44mm 1981 x 711 x 44mm







GLASS OPTIONS







SOLID

2032 x 864 x 44mm 2032 x 813 x 44mm 1981 x 762 x 44mm 1981 x 711 x 44mm 1981 x 660 x 44mm 1981 x 610 x 44mm 1981 x 838 x 44mm

UNGLAZED





WR2



SOLID

2032 x 864 x 44mm 2032 x 813 x 44mm 1981 x 762 x 44mm 1981 x 711 x 44mm 1981 x 660 x 44mm 1981 x 610 x 44mm

RB8



SOLID

2032 x 864 x 44mm 2032 x 813 x 44mm 1981 x 762 x 44mm 1981 x 711 x 44mm 1981 x 838 x 44mm

WR2G



GLASS OPTIONS








WR2G Primed Frosted

UNGLAZED





WR1



SOLID

2032 x 864 x 44mm 2032 x 813 x 44mm 1981 x 762 x 44mm 1981 x 711 x 44mm 1981 x 660 x 44mm 1981 x 610 x 44mm 1981 x 838 x 44mm

WR1G



UNGLAZED

2032 x 864 x 44mm 2032 x 813 x 44mm 1981 x 762 x 44mm 1981 x 711 x 44mm 1981 x 838 x 44mm















RB7



SOLID

2032 x 864 x 44mm 2032 x 813 x 44mm 1981 x 762 x 44mm 1981 x 711 x 44mm

RB7G



UNGLAZED

2032 x 864 x 44mm 2032 x 813 x 44mm 1981 x 762 x 44mm 1981 x 711 x 44mm









WM4



SOLID

2032 x 864 x 44mm 2032 x 813 x 44mm 1981 x 762 x 44mm 1981 x 711 x 44mm 1981 x 660 x 44mm 1981 x 610 x 44mm

WM4G



UNGLAZED

2032 x 864 x 44mm 2032 x 813 x 44mm 1981 x 762 x 44mm 1981 x 711 x 44mm

















VR2



SOLID

2032 x 864 x 44mm 2032 x 813 x 44mm 1981 x 762 x 44mm 1981 x 711 x 44mm VR2G



UNGLAZED

2032 x 864 x 44mm 2032 x 813 x 44mm 1981 x 762 x 44mm 1981 x 711 x 44mm















NM5GB



BEVELLED

2032 x 864 x 44mm 2032 x 813 x 44mm 1981 x 762 x 44mm 1981 x 711 x 44mm 1981 x 838 x 44mm

NM9GB



BEVELLED

2032 x 864 x 44mm 2032 x 813 x 44mm 1981 x 762 x 44mm 1981 x 711 x 44mm 1981 x 838 x 44mm

ACCESSORIES



PORTROE KEY SET Polished Chrome



INISHMORE Satin Nickle

















SOLID

2032 x 864 x 44mm 2032 x 813 x 44mm 1981 x 762 x 44mm 1981 x 711 x 44mm 1981 x 838 x 44mm

CLEAR

2032 x 864 x 44mm 2032 x 813 x 44mm 1981 x 762 x 44mm 1981 x 711 x 44mm

FROSTED

2032 x 864 x 44mm 2032 x 813 x 44mm 1981 x 762 x 44mm 1981 x 711 x 44mm







NM11GF




SOLID

2032 x 864 x 44mm 2032 x 813 x 44mm 1981 x 762 x 44mm 1981 x 711 x 44mm 1981 x 838 x 44mm



CLEAR

2032 x 864 x 44mm 2032 x 813 x 44mm 1981 x 762 x 44mm 1981 x 711 x 44mm



FROSTED

2032 x 864 x 44mm 2032 x 813 x 44mm 1981 x 762 x 44mm 1981 x 711 x 44mm







Back of door



ACCESSORIES



INISHMORE Satin Nickle



ULYSSES Skiring & Architrave

SOLID



- » Add the colour you desire.
- » Solid core
- » Covered by the Deanta 10 year warranty» 30 minute Fire Rated door option available





BARROW Satin Nickle Set

Skiring & Architrave

SOLID

2032 x 864 x 44mm 2032 x 813 x 44mm 1981 x 762 x 44mm 1981 x 711 x 44mm

1981 x 660 x 44mm

1981 x 610 x 44mm 1981 x 838 x 44mm



- » Add the colour you desire.
- » Solid core
- Covered by the Deanta 10 year warranty30 minute Fire Rated door option available



INISHMORE Satin Nickle Set

SOLID

2032 x 923 x 44mm 2032 x 864 x 44mm 2032 x 813 x 44mm 1981 x 762 x 44mm 1981 x 711 x 44mm 1981 x 660 x 44mm 1981 x 610 x 44mm 1981 x 838 x 44mm



NM5



SOLID / FD 30

2032 x 864 x 44mm 2032 x 813 x 44mm 1981 x 762 x 44mm 1981 x 711 x 44mm 1981 x 660 x 44mm 1981 x 610 x 44mm 1981 x 838 x 44mm

NM6GC



SOLID

2032 x 864 x 44mm 2032 x 813 x 44mm 1981 x 762 x 44mm 1981 x 711 x 44mm 1981 x 660 x 44mm 1981 x 610 x 44mm 1981 x 838 x 44mm

NM6GF



FROSTED

2032 x 864 x 44mm 2032 x 813 x 44mm 1981 x 762 x 44mm 1981 x 711 x 44mm 1981 x 660 x 44mm 1981 x 610 x 44mm 1981 x 838 x 44mm





HP12



ACCESSORIES



SOLID / FD 30

2032 x 864 x 44mm 2032 x 813 x 44mm 1981 x 762 x 44mm 1981 x 711 x 44mm 1981 x 660 x 44mm 1981 x 610 x 44mm 1981 x 838 x 44mm



CLEAR

2032 x 864 x 44mm 2032 x 813 x 44mm 1981 x 762 x 44mm 1981 x 711 x 44mm 1981 x 838 x 44mm



ARAN Black Graphite Set



HALF SPALYED Skiring & Architrave



HP35







SOLID / FD 30

2032 x 864 x 44mm 2032 x 813 x 44mm 1981 x 762 x 44mm 1981 x 711 x 44mm 1981 x 660 x 44mm 1981 x 610 x 44mm 1981 x 838 x 44mm



CLEAR

2032 x 864 x 44mm 2032 x 813 x 44mm 1981 x 762 x 44mm 1981 x 711 x 44mm 1981 x 660 x 44mm 1981 x 610 x 44mm 1981 x 838 x 44mm



FROSTED

2032 x 864 x 44mm 2032 x 813 x 44mm 1981 x 762 x 44mm 1981 x 711 x 44mm 1981 x 660 x 44mm 1981 x 610 x 44mm 1981 x 838 x 44mm





NM3G

GLASS OPTIONS





| 2 | 0 | 32 | Χ | 86 | 54 | Χ | 44mm |
|---|---|----|---|----|-----|---|------|
| 2 | 0 | 32 | Χ | 8 | 13 | Χ | 44mm |
| 1 | 9 | 81 | Χ | 76 | 52 | Χ | 44mm |
| 1 | 9 | 81 | Χ | 7 | 11 | Χ | 44mm |
| 1 | 9 | 81 | Χ | 68 | 36 | Χ | 44mm |
| 1 | 9 | 81 | Χ | 66 | 50 | Χ | 44mm |
| 1 | 9 | 81 | Χ | 6 | 0 ا | Χ | 44mm |
| 1 | 9 | 81 | Χ | 83 | 38 | Χ | 44mm |
| | | | | | | | |



UNGLAZED

| 2032 x 864 x 44mm |
|-------------------|
| 2032 x 813 x 44mm |
| 1981 x 762 x 44mm |
| 1981 x 711 x 44mm |
| 1981 x 660 x 44mm |
| 1981 x 610 x 44mm |
| 1981 x 838 x 44mm |













RB7

RB7G

GLASS OPTIONS



SOLID

2032 x 864 x 44mm 2032 x 813 x 44mm 1981 x 762 x 44mm 1981 x 711 x 44mm 1981 x 610 x 44mm



UNGLAZED

2032 x 864 x 44mm 2032 x 813 x 44mm 1981 x 762 x 44mm 1981 x 711 x 44mm 1981 x 610 x 44mm






ACCESSORIES



INISHMORE Satin Nickle Set



SHAKER Skiring & Architrave



- » Crown cut veneer
- » Solid core
- » Prefinished
- » Covered by the Deanta 10 year warranty





INISHMORE Satin Nickle Set



VICTORINA Skiring & Architrave

BEVELLED

2032 x 864 x 44mm 2032 x 813 x 44mm 1981 x 762 x 44mm 1981 x 711 x 44mm

1981 x 660 x 44mm

1981 x 610 x 44mm

1981 x 838 x 44mm



- » Solid core
- Covered by the Deanta 10 year warranty30 minute Fire Rated door option available



BARROW Satin Nickle Set



SHAKER Skiring & Architrave

SOLID

2032 x 864 x 44mm 2032 x 813 x 44mm 1981 x 762 x 44mm 1981 x 711 x 44mm 1981 x 838 x 44mm

CLEAR

2032 x 864 x 44mm 2032 x 813 x 44mm 1981 x 762 x 44mm 1981 x 711 x 44mm 1981 x 838 x 44mm







NM5



SOLID

2032 x 864 x 44mm 2032 x 813 x 44mm 1981 x 762 x 44mm 1981 x 711 x 44mm 1981 x 610 x 44mm

NM6GC



CLEAR

2032 x 864 x 44mm 2032 x 813 x 44mm 1981 x 762 x 44mm 1981 x 711 x 44mm 1981 x 610 x 44mm

NM6GF



FROSTED

2032 x 864 x 44mm 2032 x 813 x 44mm 1981 x 762 x 44mm 1981 x 711 x 44mm







HP12

SOLID

2032 x 864 x 44mm

2032 x 813 x 44mm

1981 x 762 x 44mm

1981 x 711 x 44mm

1981 x 660 x 44mm 1981 x 610 x 44mm 1981 x 838 x 44mm HP12G





2032 x 864 x 44mm 2032 x 813 x 44mm 1981 x 762 x 44mm 1981 x 711 x 44mm



HP12GF

FROSTED

2032 x 864 x 44mm 2032 x 813 x 44mm 1981 x 762 x 44mm 1981 x 711 x 44mm





NM31BK



SOLID

2032 x 864 X 44mm 2032 x 813 x 44mm 1981 x 762 x 44mm 1981 x 711 x 44mm

NM31GC



CLEAR

2032 x 864 x 44mm 2032 x 813 x 44mm 1981 x 762 x 44mm

NM31GRBK



REEDED GLASS

2032 x 864 x 44mm 2032 x 813 x 44mm 1981 x 762 x 44mm





Glass Intumescent Fire Seal

Glazing panels, intumescent fire resistant seals are also used as part of a glazed system which secures the seals, Fire rated glass to be installed also available from suitable glazers.






Glass Intumescent Fire Seal

Door gap must be between 2mm - 3mm. Intumescent fire seals must be inserted to the frame, a combined smoke and fire seal is best recommended commonly known as a brushed Seal.

SS / BRUSHED SEAL fire + smoke seal









SOLID CORE DOOR

solid wood inlay, v-groove sanded



CONTRACT DOOR

MDF face ,V - groove sanded, stained to tone with wood







HP18 Oak Page: 015



HP24 Oak Page: 018



HP35 Oak Page: 023



HP12 Primed Page: 045



HP22 Primed Page: 048



HP12 Walnut Page: 075



HP18 Walnut Page: 078



HP24 Walnut Page: 079



HP35 Walnut Page: 081



WELLS





Oak Primed

FEATURES

» Available in Prefinished Oak & White Primed

SIZES

- » Skirting: 3.6M x 220mm x 16mm (Oak) (Primed 5.4M)
- Architrave: 110mm x 16mm
- Standard Door Frame Set: 133mm / 98mm x 30mm
- (Removable stop included) (Set covers both sides of door)

GEORGIAN





Primed Oak

FEATURES

» Available in Prefinished Oak & White Primed

- Skirting: 3.6M x 145mm x 16mm (Oak) (Primed 5.4M) Architrave: 2180 x1096 x 90 x 16 mm
- Standard Door Frame Set: 133mm / 98mm x 30mm
- (Removable stop included) (Set covers both sides of door)

ULYSSES



FEATURES

» Available in White Primed



Primed

SIZES

- » Skirting: 3.6M x 145mm x 16mm
- » Skirting: 5.4M x 145mm x 16mm
- » Architrave: 90mm x 16mm
- » Standard Door Frame Set: 133mm / 98mm x 30mm
- » (Removable stop included) (Set covers both sides of door)

ELIZABETHAN



FEATURES

» Available in Prefinished Oak



Oak

SIZES

- » Skirting: 3.6M x 145mm x 16mm
- » Architrave: 90mm x 16mm
- » Standard Door Frame Set: 133mm / 98mm x 30mm
- » (Removable stop included) (Set covers both sides of door)

MOUIDED





Oak

Walnut

FEATURES

» Available in Prefinished Oak & Walnut

- » Skirting: 3.66M x 145mm x 16mm
- » Architrave: 80mm x 16mm
- » Standard Door Frame Set: 133mm / 98mm x 30mm
- » (Removable stop included) (Set covers both sides of door)





EASY-FIT

déanta

Deanta Doors have a new innovative range of Easy-Fit Skirting & Architrave available in White Primed.



SKIRTING:

Excess plaster gathering in the corners, with the chamfer at the bottom of our easy fit skirting, this is no longer an issue.



ARCHITRAVE:

Sometimes the plaster and door frame might not line up, with the 70mm x 2mm rebate at the back of the architrave you will get a smoother finish every time.



EASY-FIT HALF SPLAYED





» White Primed

SIZES

- Skirting: 3.6M x 145mm x 16mmArchitrave: 90mm x 16mm



CT SIZES

- » Skirting: 65mm set
- » Architrave: 3660 x 96 x16mm







FEATURES

» White Primed

- » Skirting: 3.6M x 180mm x 16mm» Architrave: 100mm x 16mm



EASY-FIT GEORGIAN



FEATURES

» White Primed

SIZES

- » Skirting: 3.6M x 144mm x 16mm» Architrave: 90mm x 16mm








FEATURES

» White Primed

- » Skirting: 3.6M x 147mm x 16mm» Architrave: 80mm x 16mm







FEATURES

» White Primed

SIZES

- » Skirting: 3.6M x 145mm x 16mm» Architrave: 80mm x 16mm





» White Primed

- » Skirting: 3.6M x 220mm x 16mm» Architrave: 110mm x 16mm

STANDARD DOOR FRAME

Our standard door frame features a removable stop allowing you to cover installation markings on the main frame giving a clean and professional finish. Our door frames are solid engineered timber with a veneer wrap finish and is also available as solid engineered oak with veneer.

Frames can be grooved out to accommodate an intumescent strip for making a fire frame when using Deanta fire doors. They may also be suitable for other fire doors, but before proceeding please make sure to check the certification first. Our frames are made from finger jointed Fir and faced with MDF adding stability to our frames (frames to be fitted after plastering is completed and dry only).

FEATURES

- Available in Prefinished Oak, Walnut & White Primed
- Solid engineered timber

SIZES

2077M x 1100 x 133 x 42mm 2077M x 1100 x 98 x 42mm 2077M x 1100 x 150 x 42mm (Primed only) **NEW** 2077M x 1100 x 108 x 42mm (Primed only)

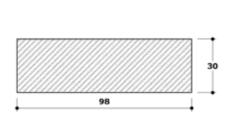


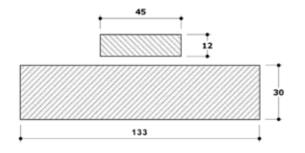




NEW








REBATED DOOR FRAMES







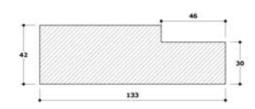


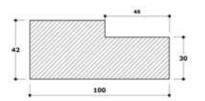
- » Available in Prefinished Oak & White primed
- » Solid engineered timber

SIZES

2077M x 1100 x 133 x 42mm 2077M x 1100 x 100 x 42mm








FIRE REBATED DOOR FRAMES






FEATURES

- » Available in Prefinished Oak & White primed
- » Solid engineered timber
- » Grooved for intumescent strip
- » FD30 Fire rated door frame

SIZES

2077M x 1100 x 133 x 42mm 2077M x 1100 x 100 x 42mm

PRIMED WINDOW BOARD




FEATURES

» Available in White Prime finish

SIZES

2400 x 219 x 25mm



HEEL BLOCKS WELLS

HEEL BLOCKS VICTORIANA













Oak

Walnut

Primed

Oak

Walnut

Primed

FEATURES

» Available in Prefinished Oak & Walnut & White Primed



250 x 124 x 24mm



FEATURES

» Available in Prefinished Oak & Walnut & White Primed

SIZES

210 x 110 x 24mm



HOCKEY STICK DOOR FRAME



FEATURES

» Available in Prefinished Oak & White Primed

SIZES

2250 x 31 x 20mm

DOOR FRAME FILLER







FEATURES

- » Available in Prefinished Oak & Walnut
- » Useful when you need to build out a door frame

SIZES

2100 x 200 x 16mm



THE DEANTA DIFFERENCE

With an established reputation for commitment to innovative design, unsurpassed craftsmanship and excellent client service, Deanta is committed to standing out from the crowd in the door industry.

At Deanta, we manufacture all of our doors in our very own manufacturing facility. This not only allows us to control stock supply but it also allows us to have full control of the quality control process to ensure every door that leaves our factory is of the very highest standard. We have rigorous quality control procedures in place to check every single door and we stand by this with a limited 10 Year Manufacturer Warranty on all of our doors.

Our team of highly skilled craftsmen, with the help of the latest state-of-the-art technology, achieve a perfect finish to an exceptionally high standard and lasting quality to every single door. Our team are able to offer bespoke doors to meet your exact requirements – in any size and any finish. For more information about our bespoke design service please refer to page 122.

Above all else, what truly makes us stand out from the rest is our customer care. We truly care about the experience our customers have when they deal with us. We welcome feedback and continually strive to offer unsurpassed customer care. We are a company that gives solutions, not problems.

Deanta has over twenty-five years of experience in the building and design industry which we strongly feel is fundamental in building strong, sound working relationships with our clients who are mostly door merchants – and to their customers – designers, architects and builders. That's why they keep coming back to us.





YOUR DOOR. YOUR SIZE. YOUR STYLE. OUR PLEASURE.

Choose a bespoke size of any door in this brochure or even design your perfect door and our skilled craftsmen will bring your ideas to life.

Simply follow our four steps to get your perfect door.

Please visit our website at: www.deantadoors.ie for more information.



Deanta - Kerry Curraheen, Tralee, Co. Kerry

Deanta - Dublin

2 Cloverhill Industrial Estate, Clondalkin, Dublin 22

T: +353 (0) 66 71 94828

E: sales@deantadoors.ie

W. www.deantadoors.ie

Local Stockist: